

Justice XML Structure Task Force

Why Justice XML Data Model Version 3.0?

- Aligned with standards (some were not available to RDD)
- Model-based → consistent
- Requirements-based data elements, processes, and documents
- Object-oriented \rightarrow efficient extension and reuse
- Expanded domain (courts, corrections, and juvenile)
- Extensions to activity objects/processes
- Relationships (to improve exchange information context)
- Can evolve/advance with emerging technology (RDF/OWL)
- Model provides the basis for an XML component registry that can provide
 - Searching/browsing components and metadata
 - Assistance for schema development/generation
 - Reference/cache XML schemas for validation
 - Interface (via standard specs) to external XML registries



Design Principles

- Design and synthesize a common set of reusable, extensible data components for a Justice XML Data Dictionary (JXDD) that facilitates standard information exchange in XML.
- Generalize JXDD for the justice and public safety communities

 do NOT target specific applications.
- Provide reference-able schema components primarily for schema developers.
- JXDD and schema will evolve and, therefore, facilitate change and extension.
- Best extension methods should minimize impact on prior schema and code investments.
- Implement and represent domain relationships so they are globally understood.
- Technical dependencies in requirements, solutions, and the time constraints of national priorities and demands will require rational compromises.

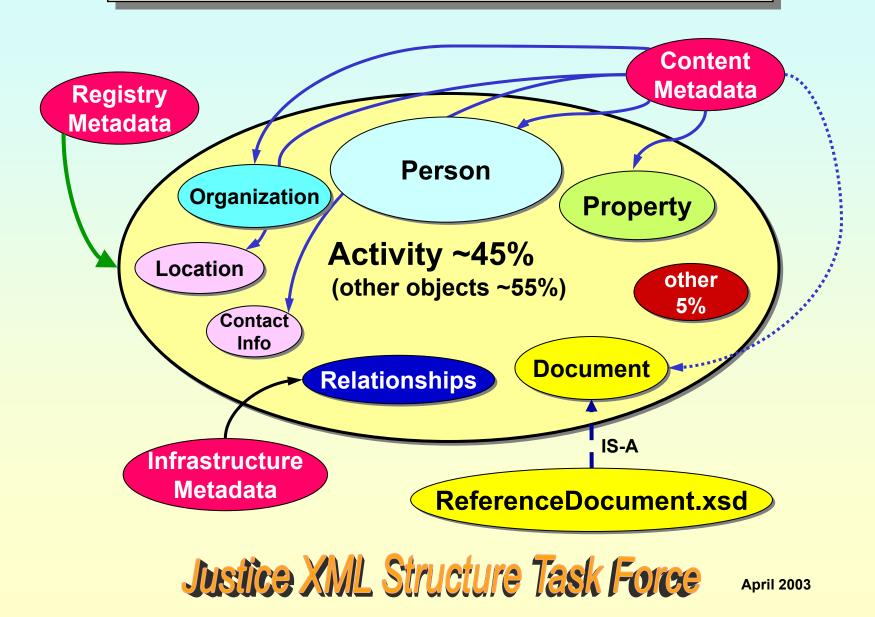


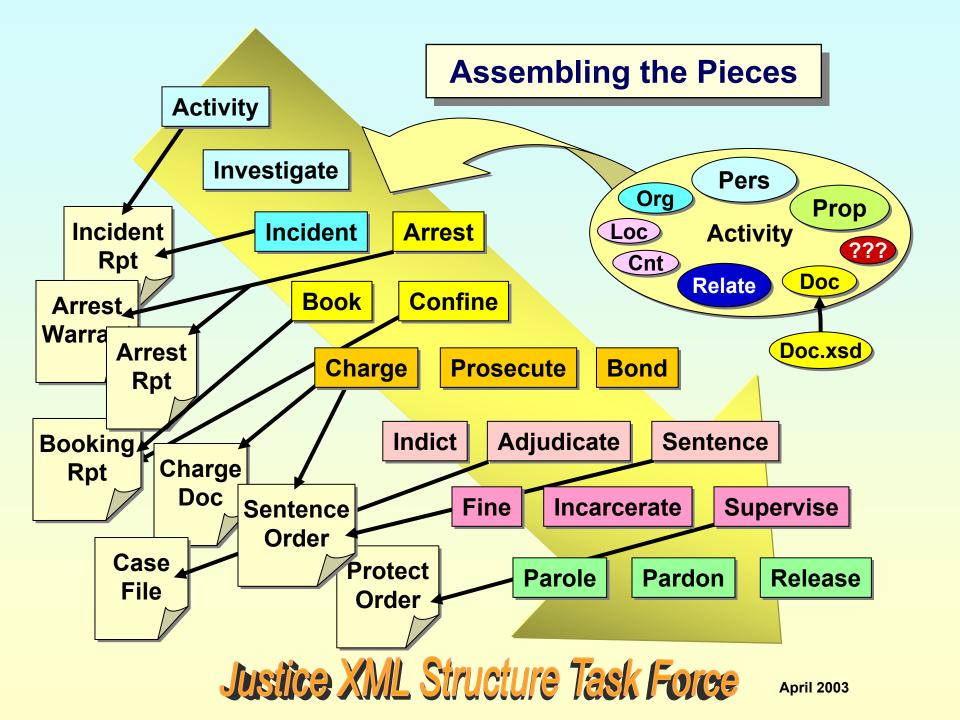
What Standards Apply?

XML.gov	Draft Federal XML Schema Developer's Guide (04/02)		
ISO / IEC	11179 Specification & Standardization of Data Elements		
UN / CEFACT	ebXML Core Components Technical Spec 1.9 (12/02)		
ASC X12	Reference Model for XML Design (10/02)		
FBI	Electronic Fingerprint Transmission Spec v7 (01/99)		
ANSI / NIST	Data Format for Interchange of Fingerprint, Facial, & SMT		
OASIS	XML Common Biometrics Format Committee (09/02)		
Dept of Navy	Draft XML Registry Requirements (09/02)		
DoD	DoD 5015.2-STD Design Criteria Std for E-RMS Apps (06/02)		
IC	Intelligence Community Metadata Language (ICML)		
DC	Dublin Core metadata for documents		
W3C	XML Schema Specification (05/01)		
W3C	RDF and RDF Schema Specification (02/99)		

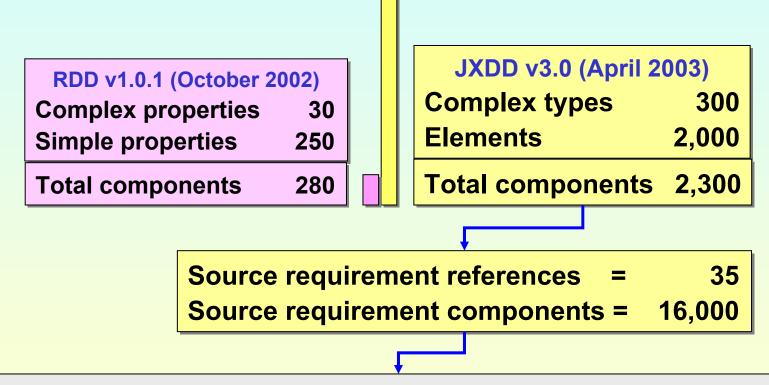


Justice XML Data Dictionary Components





Justice XML Data Dictionary v3.0 Database Statistics



According to one government data consultant, all branches and departments of a typical state government use about 20,000 unique data elements.



XML Namespace and Versioning

<?xml version="1.0" encoding="UTF-8"?>

<xsd:schema targetNamespace= "http://www.it.ojp.gov/jxdd/prerelease/rap/2.3.0/rap.xsd" xmlns:xsd= "http://www.w3.org/2001/XMLSchema" "http://www.it.ojp.gov/jxdd/prerelease/3.0.0.0/jxdd.xsd" "http://www.it.ojp.gov/jxdd/prerelease/rap/2.3.0/rap.xsd"> <xsd:import namespace= "http://www.it.ojp.gov/jxdd/prerelease/3.0.0.0/jxdd.xsd"

schemaLocation= "http://w

"http://www.it.ojp.gov/jxdd/prerelease/3.0.0.0/jxdd.xsd" "http://www.it.ojp.gov/jxdd/prerelease/3.0.0.0/jxdd.xsd" />

<xsd:element name="RapSheet">

</xsd:schema>

Justice XML Structure Task Force

Basic Concepts and Terminology

- XML Types define data structure
- XML Elements define data semantics

XML schema:	Concept:	
• Type	 Object/Class 	
Element	 Property 	

XML instance:

- TagName
- Value of TagName

Reality:

- Instance of Class
- Value of Property

Named Types vs. Elements

Question: Why define standard named types?

<u>Answer</u>: At times you will want to compare (similar) object instances with different semantic meanings but with same syntax and structure. If they are of the same type then you can easily compare or operate on them.

Example: ArrestDate and ReleaseDate have different semantic meaning. But it is easier to compute a time interval between them if they are both of the same data type (date).

Question: Why define standard <u>elements</u>?

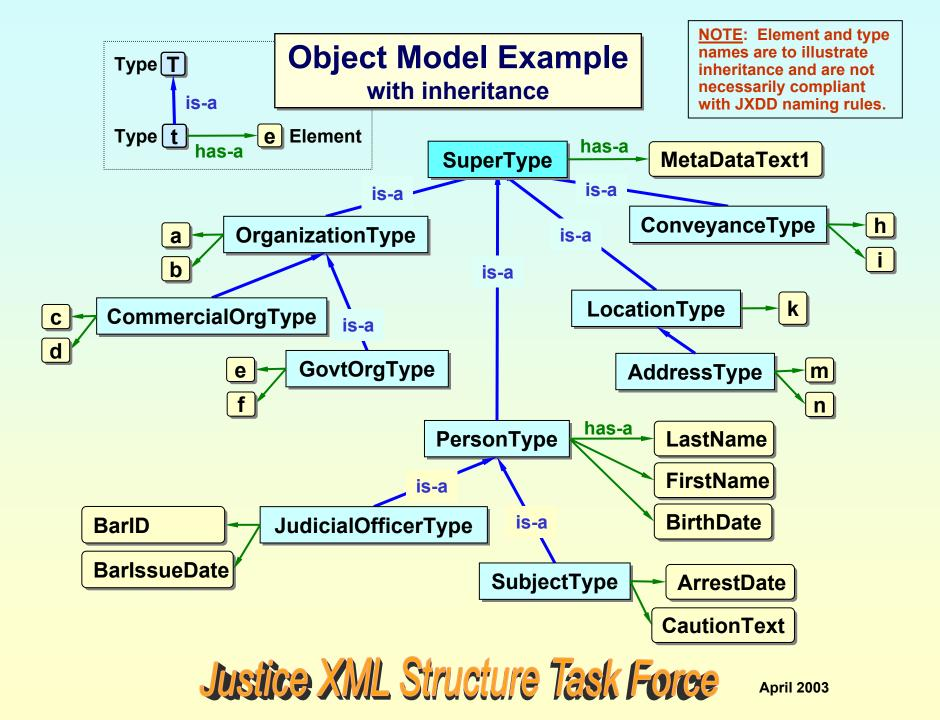
Answer: To discourage different element names for the same data concept (instance type). Users want to recognize semantically equivalent elements (that have same meaning). Also, enables users to define standard relationships and relate data objects more easily.

Examples: Are SentencingOrder and DispositionOrder the same? How can software understand the difference between OrganizationID and AgencyID?

Question: Why is inheritance useful?

Answer: Organizes objects by their common properties (<u>elements</u>). Allows software to treat objects with common properties in a uniform way. Object types may share a common definition (eliminates duplicate definitions). Extension mechanism for adding new properties is intuitive (the way we think). Example: Can treat all "conveyances" (vehicles) in a uniform way.





Rules for Object Model Extension

To ensure inheritance hierarchy integrity and consistency:

1. A derived type may add (extension) additional fields (elements / attributes) to its base type.



2. A derived type may restrict one or more fields of its base type, but only so that a derived field is a subset of the field of the base type.

Examples: A derived type may ...

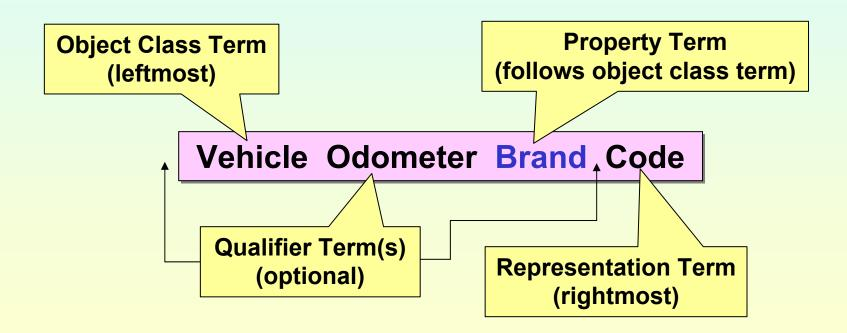
- restrict an enumeration from a large set of options to a smaller set of options, as long as every option in the derived set appears in the base set.
- remove a field of the base type, but only if the field is optional in the base type.
- require a field to appear, but only if the field is optional or required to appear in the base type.
- 3. A derived type may not modify a field of its base type such that it violates the constraints of its base type.

Examples: A derived type may NOT ...

- add additional enumerations to a field.
- remove a field that is required by its base type.
- modify the type of a field of its base type.

ISO Standard 11179 Data Element Naming Syntax

ISO 11179 standardizes data dictionary design, names, definitions.



Justice XML Structure Task Force

Representation Terms

(ebXML Core Component Tech Spec v1.9)

- **1.** Amount Monetary value with units of currency.
- 2. BinaryObject Set of finite-length sequences of binary octets. (secondary: Graphic, Picture, Sound, Video)
- **3.** Code Character string that for brevity represents a specific meaning.
- 4. DateTime Date+time; point in time. (secondary: Date, Time)
- 5. Identifier Character string used to establish identity of, and uniquely distinguish one instance of an object within an ID scheme.
- 6. Indicator Boolean (exactly two mutually exclusive values).
- 7. Measure Numeric value determined by measurement with units.
- 8. Numeric Assigned or determined by calculation. (secondary: Value, Rate, Percent)
- 9. Quantity Non-monetary numeric value or count with units.
- 10. Text Character string generally in the form of words. (secondary: Name)



ISO Standard 11179 Element / Tagname Issues

Syntax: [Q] Object [Q] Property [Q] Representation

Strict adherence to 11179 results in

- Longer data names (although easily translated by machines).
- Potential need for compression or translation (through tables).
- More elements (more for humans to remember, apps to understand).
- Precise element semantics (for a large-scale, multi-use standard).
- Reduced element dependence on context in instances.
- Elements are understood in isolatation or within context

(e.g. in a document or complex element container)

XML.gov Federal Guideline requires 11179-compliant tagnames.

If object term is omitted:

- XML nesting (or XPath names) can provide context in many instances.
- Additional reuse of tagnames (they are independent of object context)
- Length savings is minimal (object term is usually a single word).
- UBL moves tagname context (object term) into schema definitions.



ISO Standard 11179 – Example (1)

Syntax: [Q] Object [Q] Property [Q] Representation

<Person>

<PersonName>

<PersonLastNameText>Kindl</PersonLastNameText>

<PersonFirstNameText>Mark</PersonFirstNameText>

</PersonName>

<PersonEyeColorCode>BRN</PersonEyeColorCode> <PersonTaxID>222334444</PersonTaxID>

</Person>

<person> <name></name></person>	XPath: /Person/Name/	/FirstNameText		
<lastnametext>Kindl</lastnametext>				
<pre><firstnametext>Mark</firstnametext> </pre>				
<eyecolorcode>BRN</eyecolorcode>				
<taxid>222334444</taxid> 				

ISO Standard 11179 – Example (2)

Syntax: [Q] Object [Q] Property [Q] Representation

<ContainerElement>

<PersonName>

<PersonLastNameText>Kindl</PersonLastNameText>

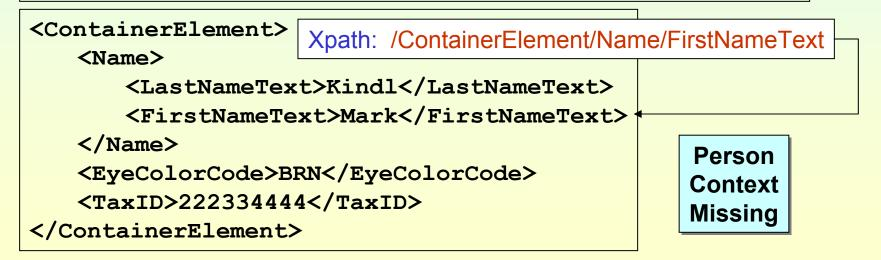
<PersonFirstNameText>Mark</PersonFirstNameText>

</PersonName>

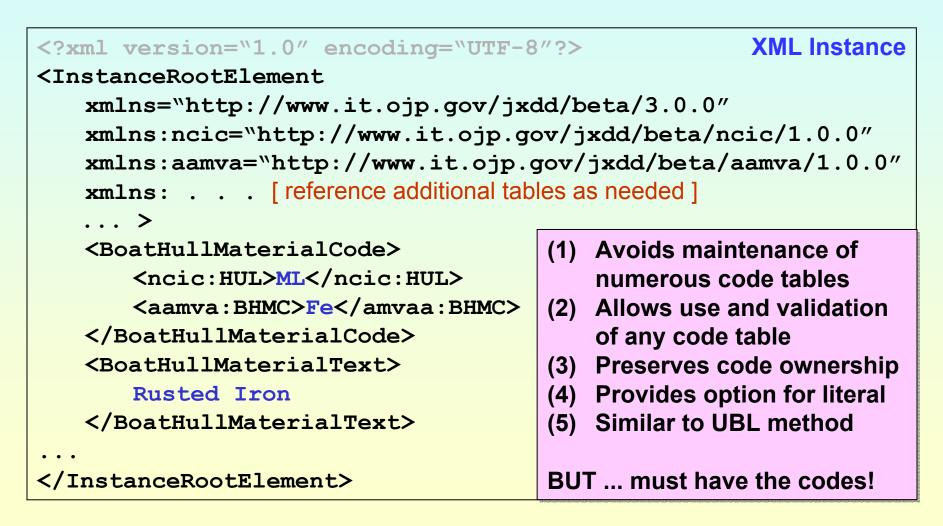
<PersonEyeColorCode>BRN</PersonEyeColorCode>

<PersonTaxID>222334444</PersonTaxID>

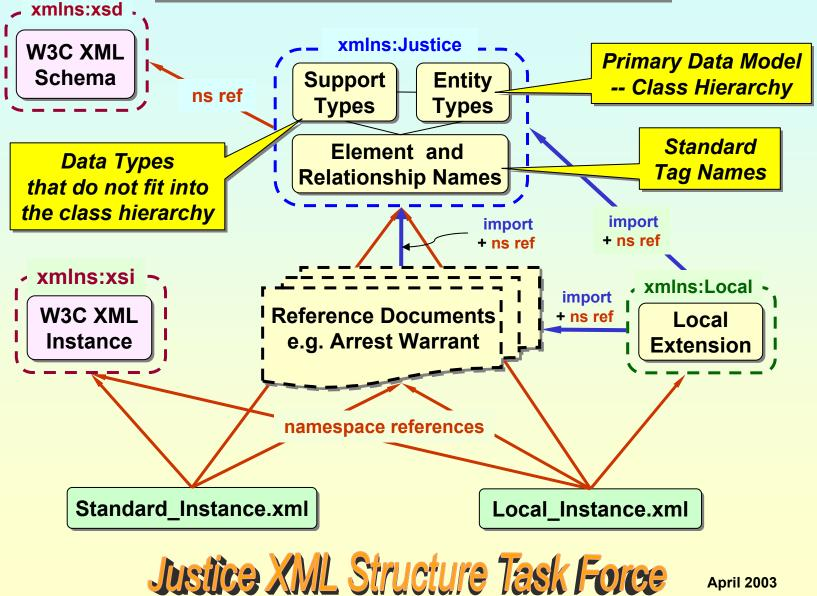
</ContainerElement>



External Enumerations (codes)



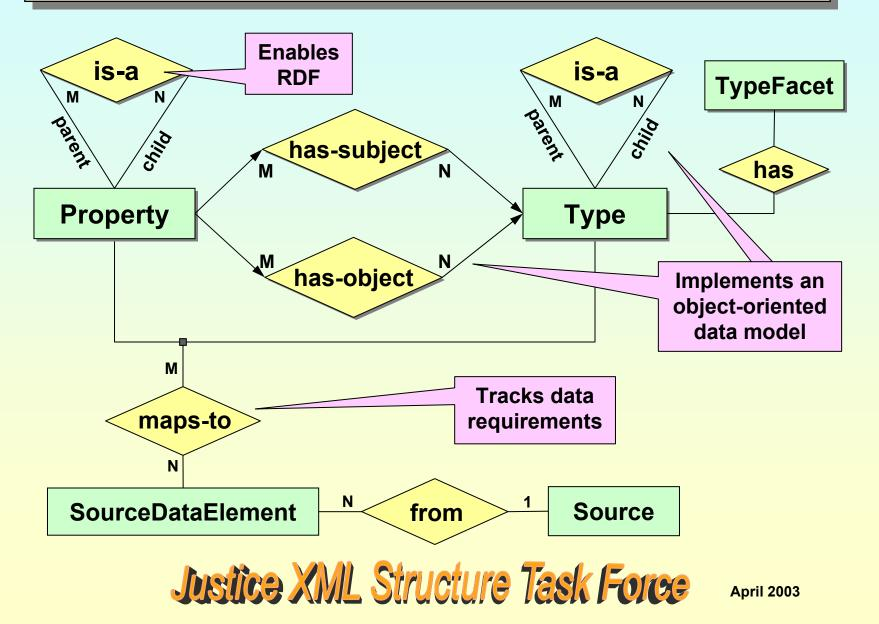
Schema Reference Architecture

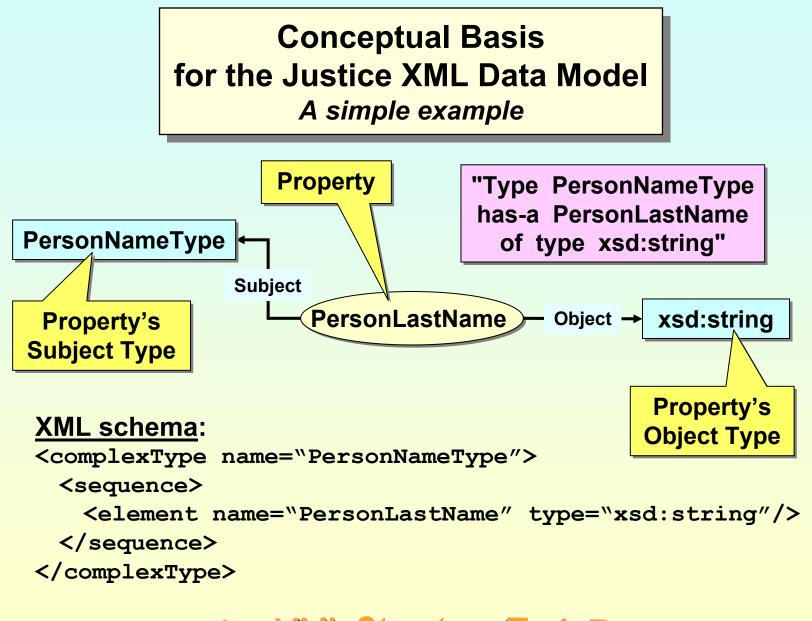


Justice XML Data Model Functions and Capabilities

- Represents an object-oriented XML data model.
- Enables forms-based maintenance / reconfiguration.
- Automatically generates XML Schema for the JXDDS.
- Will automatically generate equivalent RDF Schema.
- Stores and maps data element requirements; this enables
 - Tracing and tracking to source data components.
 - Measurement by source data requirements.
- Maintains metadata for XML data dictionary registry.
- Provides search filters, maintenance forms, and tools.

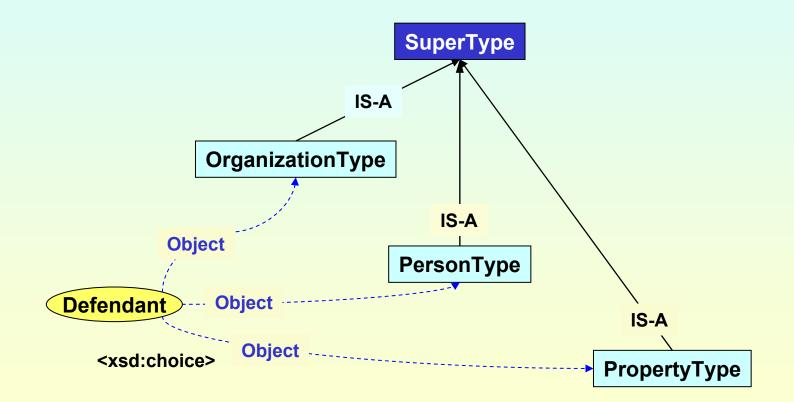
Entity-Relationship Diagram for Justice XML Model



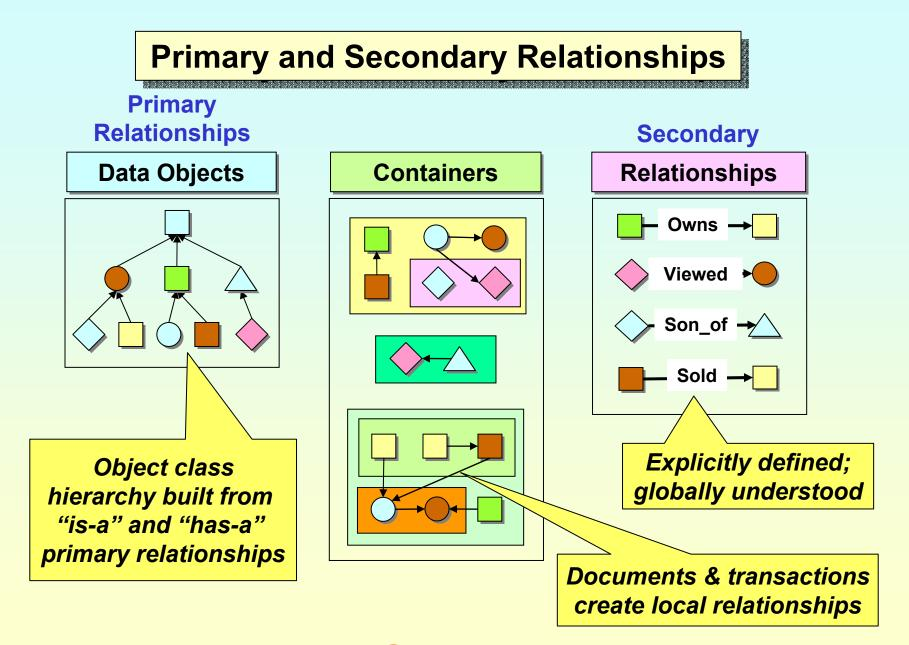


Justice XML Structure Task Force

A Property (Defendant) with Multiple Object Types (This example implements Court Filing Actor)



Justice XML Structure Task Force



Justice XML Structure Task Force

Secondary Relationships

Why are they necessary?

When should they be used?

Use secondary relationship form of a property when:

- Convenient; do not want to "pollute" an object with properties that are not inherently associated with it.
- Passing a set of standard objects (such as documents) within a container and user must explicitly relate imbedded objects between documents.
- Impossible to create primary property relationship for a given situation.



Primary Relationships (1)

Two object instances:

<Person> <Name>Bill</Name> </Person>

<Person> <Name>Jane</Name> </Person> 2

Primary property, by nesting:

<Person> <Name>Bill</Name> <Sister> <Name>Jane</Name> </Sister> </Person>

Primary Relationships (2)

Primary, by reference:

<Person id="bill"> <Name>Bill</Name> </Person>

<Person>

3

<Name>Jane</Name> <Brother ref="bill"/> </Person> Primary, by reference (ad nauseam):

<Person id="bill"> <Name>Bill</Name> </Person>

<Person>

<Name>Jane</Name> <Brother ref="bill"/> <Sister ref="sue"/> <Uncle ref="lou"/> <SecondCousinOnceRemoved

ref="jill"/>

</Person>

Justice XML Structure Task Force

4

Secondary Relationships

5

Secondary relationship:

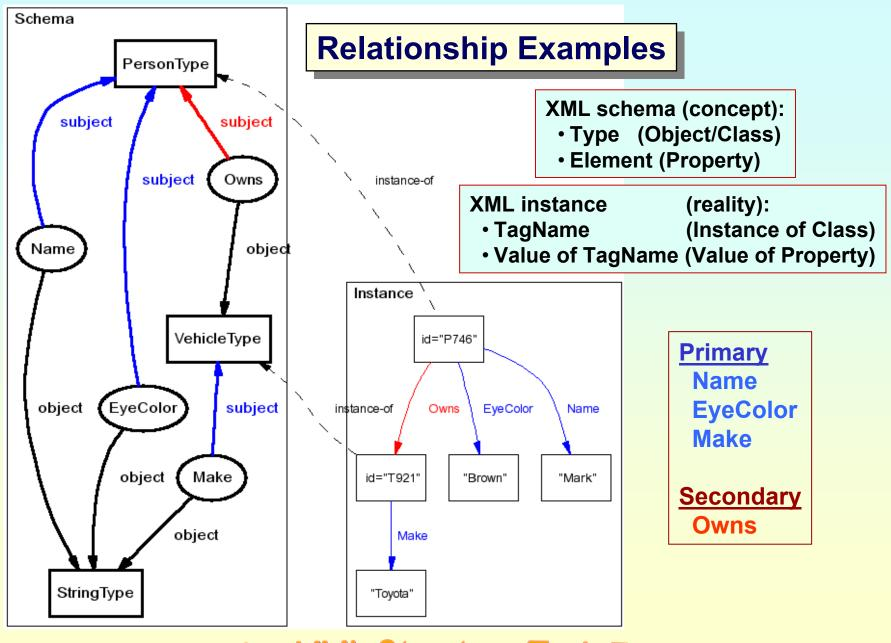
```
<Person id="bill">
<Name>Bill</Name>
</Person>
```

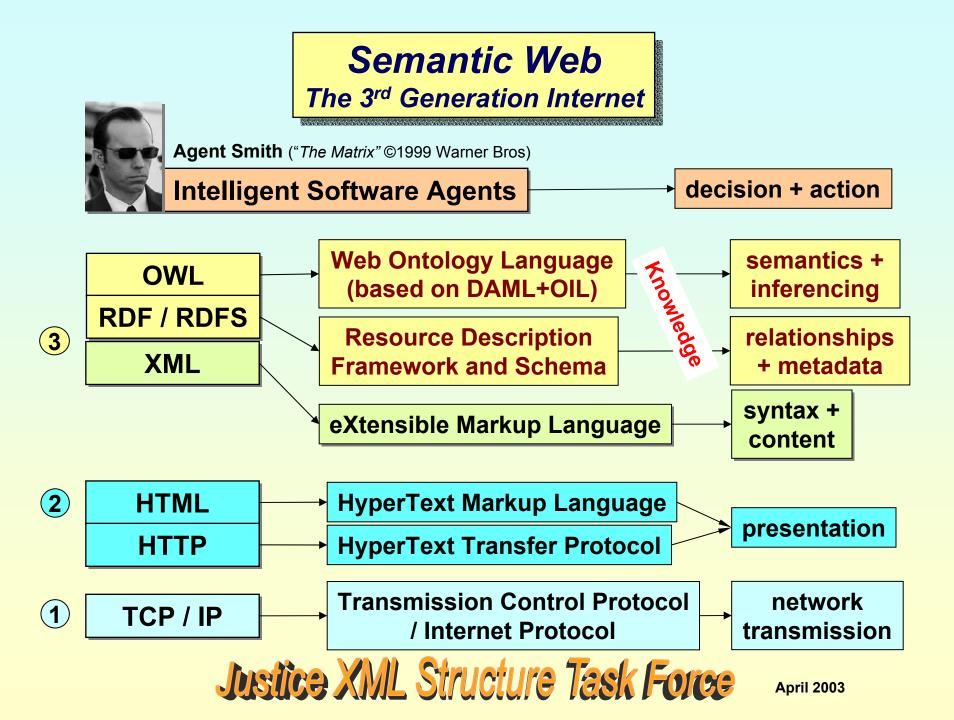
```
<Person id="jane">
<Name>Jane</Name>
</Person>
```

```
<Person id="sue">
<Name>Sue</Name>
</Person>
```

<BrotherRelationship subject="jane" object="bill"/> <SisterRelationship subject="bill" object="jane"/> <SisterRelationship subject="jane" object="sue"/>







Resource Description Framework (RDF) Conceptual Model

The conceptual model for the database representing the object-oriented Justice Data Dictionary looks like RDF.

This is no coincidence!